

An International launch: Newport / Sydney /Cannes 2019

A bestseller is born:

The Oceanis 46.1 is the ideal design to successfully follow up the iconic Oceanis 45, which has an impeccable track record. She retains the fundamental elements, which have proved such a hit among our clients, such as volume and comfort, whilst harmoniously integrating the codes that make the 51.1 so popular: innovative hull, improved performance and elegance.

An extremely well-designed boat to guarantee a long career that extends far beyond the others.









Provisional Specifications (Boat in process of certification)

GENERAL SPECIFICATIONS

•	L.	U	. /-	1

• Hull length

• L.W.L.

Beam

• Deep draft (Cast iron)

• Deep ballast weight

Shallow draft (Cast iron)

Shallow ballast weight

• Performance draft (Cast iron/Lead)

• Ballast weight performance

Air draft

Air draft (Mast Performance)

Light displacement

Fuel capacity (standard)

Fuel capacity (Option)

• Fresh water capacity (standard)

Fresh water capacity (Option)

• Engine power (standard)

Engine power (Option)

14,60 m / 47'11"

13,65 m / 44'9"

13,24 m / 43'5" 4,50 m / 14'9"

2,35 m / 7'9"

2 735 kg / 6,028 lbs 1,75 m / 5'9"

3 061 kg / 6,746 lbs

2,65 m / 8'8"

2 576 kg / 5,678 lbs

20,31 m / 66'8"

21,31 m / 69'11"

10 597 kg / 23,356 lbs

200 L / 53 US Gal

200 L / 53 US Gal

370 L / 98 US Gal

200 L / 53 US Gal

57 HP / 57 HP

80 HP / 80 HP

STANDARD SAILS DIMENSIONS

Furling mainsail (standard)

Classic mainsail

• Code

Asymmetrical spinnaker

• J

• P - Classical mast

• F

• Self-tacking jib (standard)

Furling genoa (105 %)

• P - Roller furling mast

PERFORMANCE (Extended classic mast)

• Classic mainsail

Genoa

• |

J

P

• E

 $58 \text{ m}^2 / 624 \text{ sq/ft}$ 62 m² / 667 sq/ft

44,50 m² / 479 sq/ft

44,1 m² / 441 sq/ft

 $54 \text{ m}^2 / 581 \text{ sq/ft}$

 $58 \text{ m}^2 / 624 \text{ sq/ft}$

17,72 m / 58'2"

16,57 m / 54'4"

16,82 m / 55'2"

5,630 m / 18'6"

5,7 m / 18'8"

0 102 m² / 1,098 sq/ft

152 m² / 1,636 sq/ft

18,33 m / 60'2" 6,3 m / 20'8"

17,82 m / 58'6"

5,50 m / 18'1"



Outside & interior design: Nauta Design



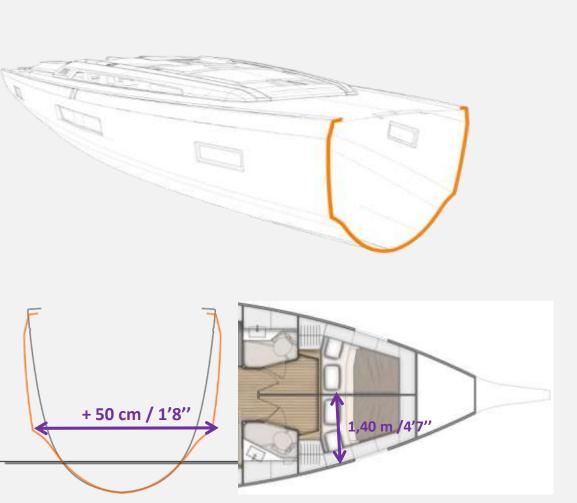


1 boat / 3 dedicated programs





Even more volume thanks to the 51.1's innovative hull



Situated above the waterline, the chine boosts the internal volume considerably, retaining the boat's seaworthy qualities and the performance of the hull.

This increase in space is striking in the forward cabin: +50 cm / 1'8" gain in hull width compared with the Oceanis 45: the only boat of this size on the market with an owner's cabin.

Everything has been designed for optimum comfort and volume.

An architectural choice, which also benefits from 2 specific forward cabin options with a comfortable double bed that measures 1.40m / 4'7" at the bedhead.

A key asset for Yacht management or Charter sales









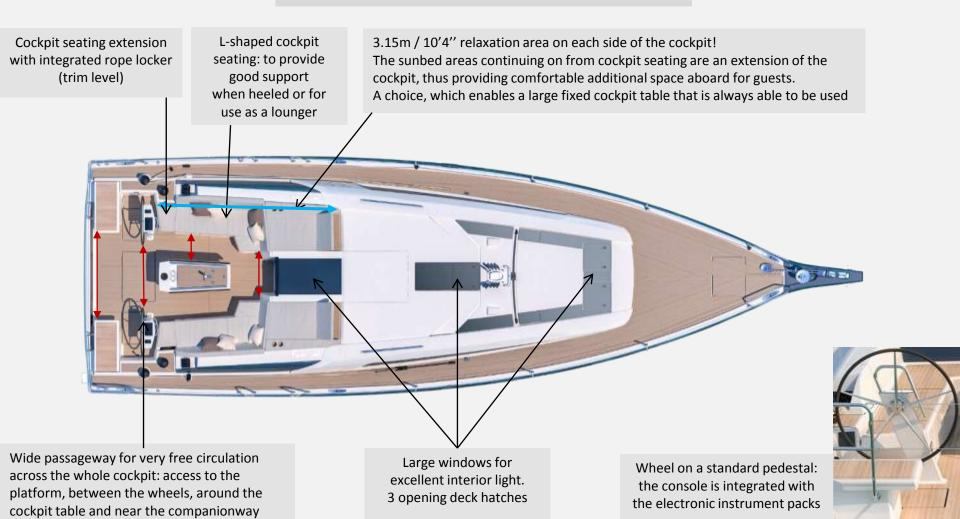









A unique cockpit: space, ergonomics, comfort






















Cockpit: Electronic Packs



COASTAL PACK

- Starboard steering console: 1 Multifunction touchscreen Zeus 7" wide wireless (GPS, Chart plotter, Chart reader Navionics Silver cartography included)
- Windex Windvane
- Wind Sensor (Windvane, Anenometer)
- Sensor (Log, Speedometer, Temperature)
- NAC3 autopilot + Starboard helm console control
- Fixed V50 VHF, AIS receiver function
- Protective cover (Cadet Grey):
- To starboard: Steering wheel & console to port: Steering wheel



OFFSHORE PACK (implies Coastal pack)

- Port steering console: 1 Multifunction touchscreen Zeus 7" wide wireless, 1 Triton² display
- WR10 Wireless autopilot remote control
- PC interface
- Protective cover (Cadet Grey): Steering wheel & console

FASNET PACK (requires a First Line pack / Coastal pack mandatory)

- 3 Mast foot repeaters
- AIS 500
- H50 Wireless VHF set



Cockpit: comfort options

Companionway sunbeds with removable upholstery (option): can be very easily moved on fore deck

Clever: sundbeds with tilting backrest and integrated cup holders



2 choices for exterior upholsteries

- Dolce 51 seats (BS C0591)

Or

Dolce 51 cushions and backrests + 2 Companionway sunbeds (BS C3691)





Cockpit: comfort options







Gas cockpit plancha option (G0 P01)

Increase the welcome capacity : add a long seat beside helmsman : $0.80 \text{m x} \ 0.47 \text{m} \ / \ 2'7'' \ \text{x} \ 1'7 \ ''$

Smart: rotates toward the aft platform for an ergonomic position and to use it without bothering the life in the cockpit.

Handrail on the side to cook in complete safety







"Luxe" cockpit table option (BE T17)

"Luxe" polyester/wood cockpit table + protective cover (Cadet Grey), stainless steel handrails, lighting, central storage (15 L / 4 US Gal)

The storage can be converted as cooler with the refrigerating unit as option

Liferaft storage in the central section

'Luxe' cockpit table included in Charter trim level with polyester flaps for an easier maintenance








Dimensions:

central section dimension = 1,30 m x 0,50 m /4'3" x 1'8" Wooden leafs = 1,10 m x 0,40 m / 3'7" x 1'4" Opened width = 1,35 m / 4'5"



Cockpit: comfort options



TENDER PACK (P B11)

• Retractable davits

(Max. tender length: 3,10 m / 10'2", Maximum load: 130 kg / 287 lbs)

- Electric inflater / deflater
- Outboard engine backet

A convenient solution for the dinghy stowage







Cockpit: comfort options

EXTERIOR PROTECTIONS LUXE CADET GREY

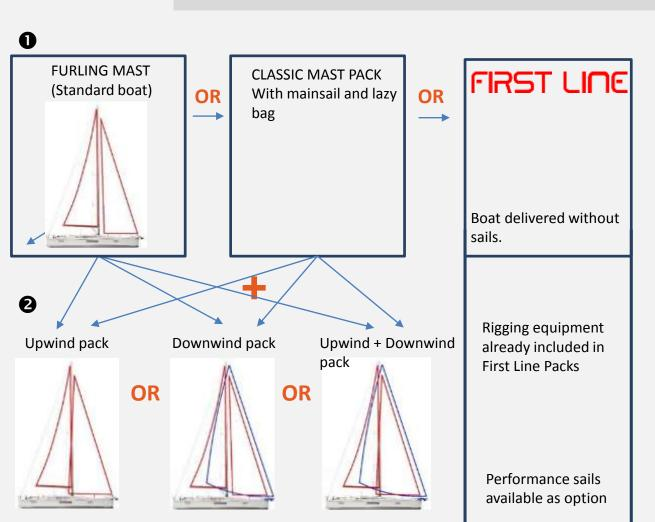
2 Versions: with and without mainsail arch

- Sprayhood with large Extra-Clear windows provide excellent visibility (BE CLA66 / BE CL166)
- Bimini delivered with shading canvas and LED lighting (BE IL 166 / BE IL A66)
- Aft enclosure option (BE FL 166): allows the cockpit to be a full time additional living area whatever the weather is (no visual)





NEW RIGGING PACKS: FOR EASIER ORDERS AND BETTER UNDERSTANDING



- Chose your mast: furling/ classic/ Performance
- Chose 1 rigging pack according your customer's navigation program

Packs are thought to fit to all the navigation programs:

Upwind pack : for use of genoa

Downwind pack : for use of Code 0 or spinnaker

Upwind & Downwind pack: for a full configuration, this pack associates all the equipment

Rigging Packs



	Downwind Pack	Upwind Pack	Downwind & Upwind Pack
Symmetrical spinnaker rigging	YES	NO	YES
Genoa sheet tracks on side decks	NO	YES	YES
German system (Two-way mainsheet at the helm station)	YES	YES	YES
• 2 Genoa winches (H50.2 STA)	YES	YES	YES
2 Additional halyard clutches	YES	NO	YES
 Polyester bowsprit with integrated anchoring gear and bobstay (for Code 0 and asymmetric spinnaker) 	YES	NO	YES
Furling Dacron genoa (to replace the standard self-tacking jib)	NO	YES	YES

CLASSICAL MAST PACK (compatible with all rigging Packs)

- Classical 9/10 anodised aluminium mast, 2 Spreaders
- · Dacron semi Full Batten mainsail
- 2 Additional halyard clutches (to port)
- Lazy Jack and Lazy Bag in Natural colour



FIRST LINE





• Composite steering wheels



Black

Oceanis 46.1			.5
	PERFORMANCE PACKS		BENETEAU
	ills. Optional sails (Lite Skin) available as option insail (58 m² / 624 sq/ft), Genoa (62 m² / 667 sq/ft)	FIRST Alu	Carbon
 Polyester bowsprit with integral asymmetric spinnaker) 	ated anchoring gear and bobstay (for Code 0 and	✓	
 Performance Classical mast, 2 traveller 	Aft swept spreaders (+ 1 m / 3'3"). Track + Main sail ball	Aluminium mast (Z Diffusion)	Carbon mast (Axxon)
Textile hydraulic backstay		✓	
Black anodised aluminium boo	om	×	✓
Cathedral type Dyform standing	ng rigging	✓	
Flatdeck genoa furler		\checkmark	
• 4 Additional halyard clutches (2 to starboard + 2 to port)	\checkmark	
 Performance running rigging, I spinnaker, Halyards) 	Dyneema (Mainsail, Genoa, Code 0, Asymmetrical	✓	
German system (Two-way mai	nsheet at the helm station)	\checkmark	
Harken pulleys upgrade - 12 Bl	ack Magic, 8 ESP (in lieu of standard)	\checkmark	
 Genoa sheet tracks on side de pulleys) 	cks + Complete genoa rigging (Genoa sheets, Return	✓	
	Port electric H46.2 STPEH rigging winch (Halyards) + 1 igging winch + 2 Manual H50.2 STP genoa sheet winches)	✓	

White



A big name in design for a particularly elegant interior.

Nauta Design, always mindful to giving our owners the very best, has managed to combine the beauty of fabric and materials, omnipresent light, ergonomics and volume.

A very rich standard in the line of owners' boats.

Mast bookcase, dedicated chart table, large U-shaped sofa, edge capping on the furniture, beige deck linings along the hull, indirect LED lighting, mast upholstery, handrails, view of sea through large ports, easy access with an extremely soft and

comfortable companionway.... The 46.1 is an exemplary model

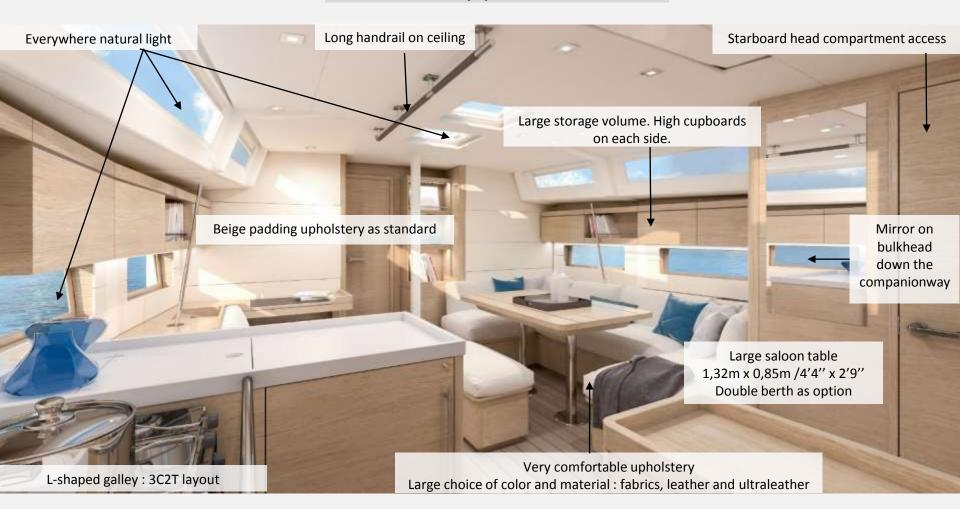
Personalisation certainly isn't overlooked either. Alpi Mahogany woodwork for a timeless classic or light scrubbed Oak for a more modern twist. Available with lining and upholstery options creating a boat that appeals to all.





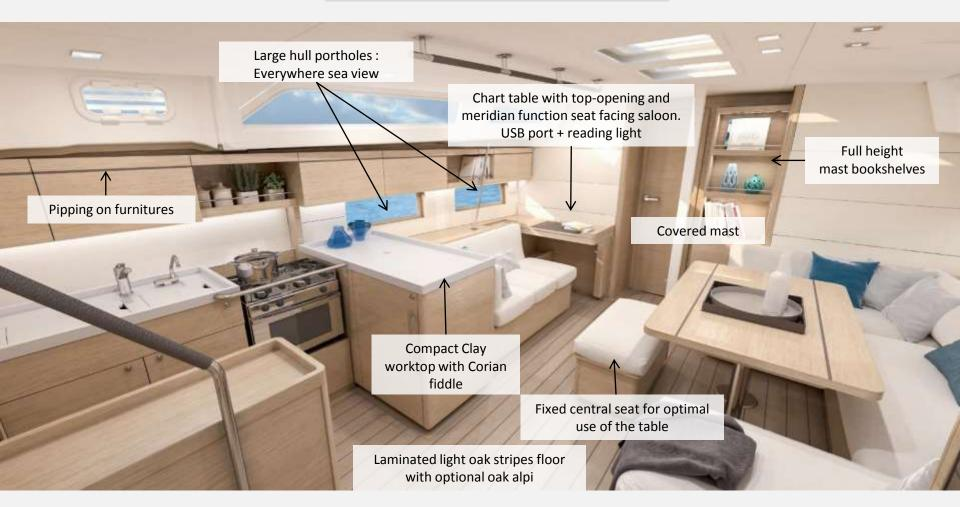


Interior: a very qualitative standard





Interior: very qualitative standard



Interior: very qualitative standard













Galley: qualitative equipment and large volume of storage











Owner cabin: an unmatched volume and an high-end equipment as standard





Owner cabin: an unmatched volume and an high-end equipment as standard





Aft cabins: to welcome guests in full comfort





An unbeatable Charter offer





The exceptional interior volume of the 46.1 enables some highly attractive and unique versions:

- Double forward cabins with forward facing bedheads twinned with a large bunk:

Length: 2.00m / 6'7"

Bedhead width: 1.36m / 4'6"

Width at foot of bed: 1.16m / 3'10"

Large storage volume: high cupboards, 1 wardrobe, drawer

under bed)

Each cabin has its own head!

- Side galley opposite the saloon: large work surface, spacious stowage: designed for meal preparation with numerous guests.

- In the 4C4T version: chart table to starboard near the companionway

- A 5-cabin version on a 46'!

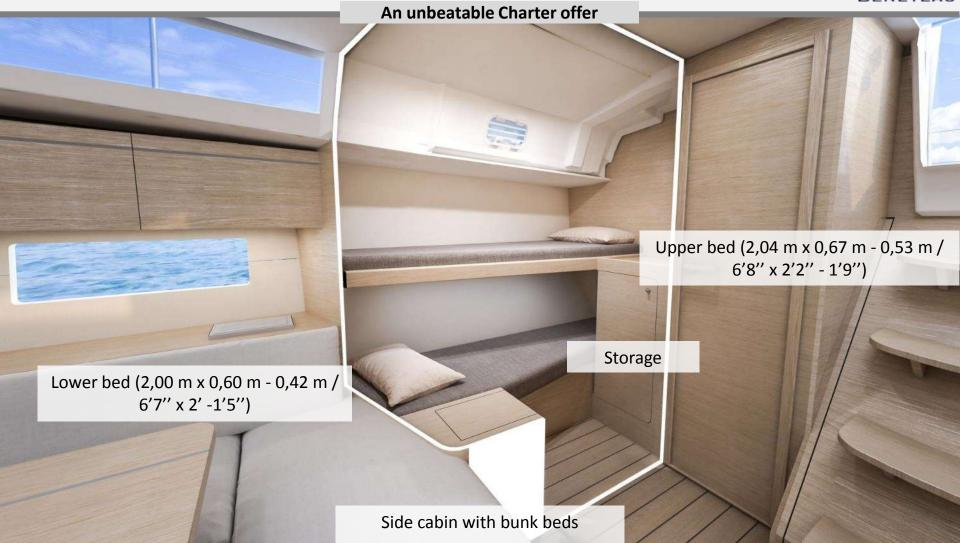
The starboard head and chart table are replaced by a side cabin with bunk beds.

Perfect for the youngest members of the crew

















An unbeatable Charter offer

85 Lice box with top opening. 12V refrigerating unit included in trim level

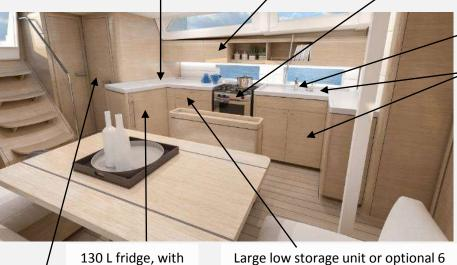
> 130 L fridge, with front opening

Location for microwave (option)

persons dish-washer (IA L04 / 05)

Stainless steel cooker 2 burners & oven on gimbal. Grill included in trim level

Hughe side galley



Large full-height storage. Location for washing machine in the low part

with cutting board

Large double sink, compact Clay cover

Convenient bin: with access from the top of the worktop

Storage unit: 1 cutlery storage drawer, 1 door, 2 shelves



Central unit with bottle holder function. Location for the optional 32" LED TV on lifting system (RH 32E)

Fixed 2 persons central bench





Brushed oak alpi not offered for US market. Replaced by satin light oak



Interior customization

Luxe upholstery

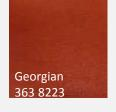
ULTRALEATHER - OPTION



363 3036

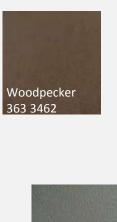










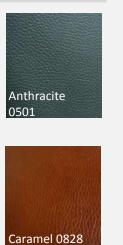








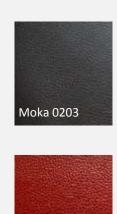
Cocoa






Mandarine


0164



Rouge 0842



Blanc 0010







Offered layouts









3C2T

3C3T

4C4T



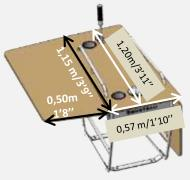
Useful dimensions

Cockpit – Deck Saloon Galley Cabins Heads



Exterior dimensions





Standard table

Folded dimension =
1,20 m x 0,57 m /3'11" x 1'10"
Wooden leafs =
1,15 m x 0,50 m / 3'9" x 1'8"
Opened width =
1,57 m / 5'2"

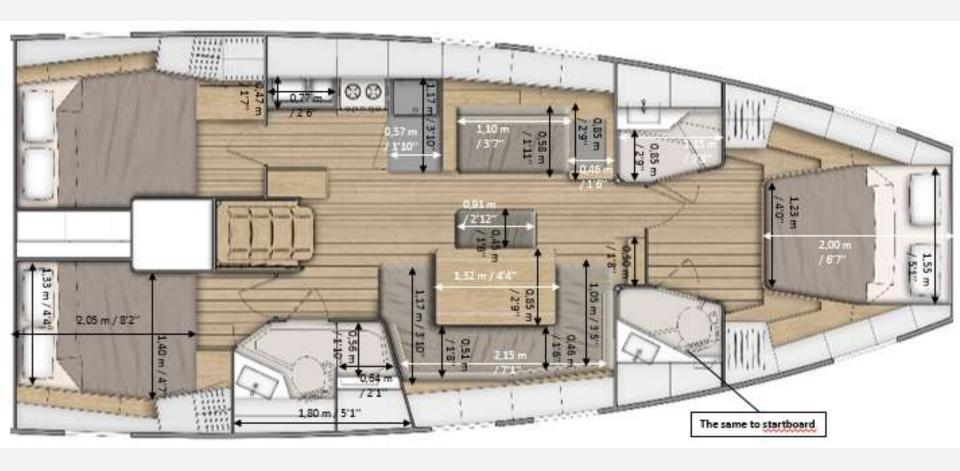


Luxe table

Folded dimension = 1,30 m x 0,50 m /4'3" x 1'8" Wooden leafs = 1,10 m x 0,40 m / 3'7" x 1'4" Opened width = 1,35 m / 4'5"

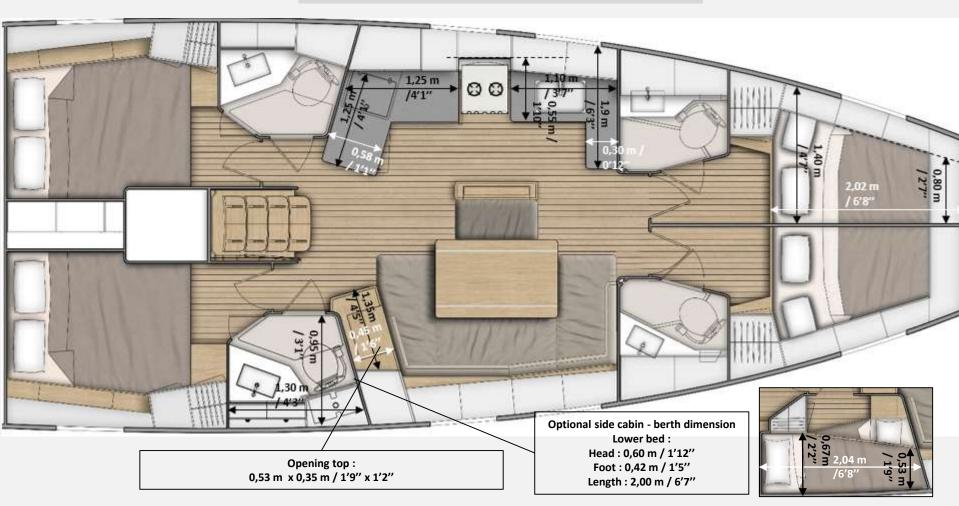


Interior dimensions











Headrooms





Comfort equipments



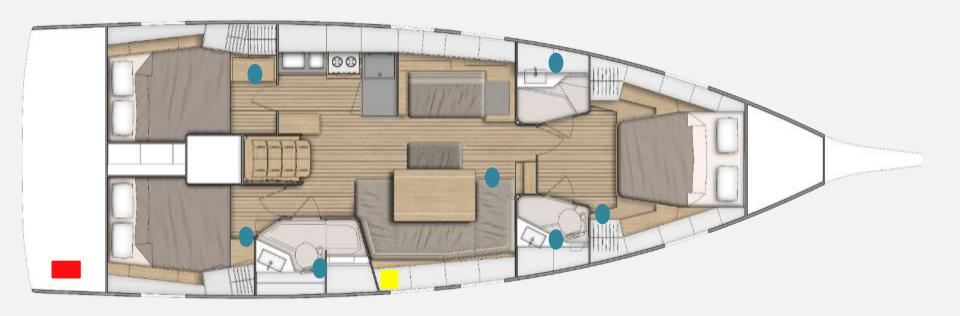
- Fresh water tank 330 L / 87 US Gal standard
- Fresh water tank 200L / 53 US Gal option
- 5 Holding tank 50 L / 13 US Gal standard
- 6 Holding tank 64 L / 17 US Gal standard
- 7 Electric water heater 40 L / 11 US Gal standard
- 8 Plumbing board (accumulator tank- water units....)
- 9 Water maker 60 L/h 16 US Gal/h option

- Fuel tanks 200 L / 53 US Gal standard
- 2 Fuel tanks 200 L / 53 US Gal option
- A Generator 7,5 KVA 230V / 50 Hz option
- B Inverter 12V / 230V option
- 2 service batteries 120 Ah 1 engine battery 120 Ah standard
- Electrical panel
- Bow thruster (+ battey)- option



Air heating

3C2T



Boiler 5 500 W

Thermostat

Hot air outlet



Air heating

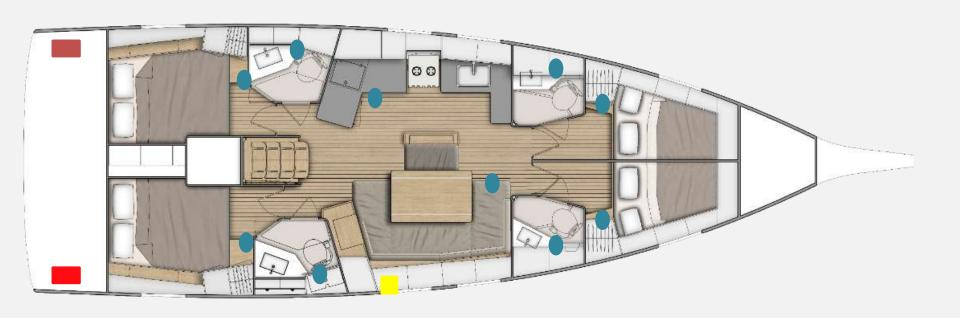


- Boiler 3 900 W
- Boiler 5 500 W
- Thermostat
- Hot air outlet



Air heating

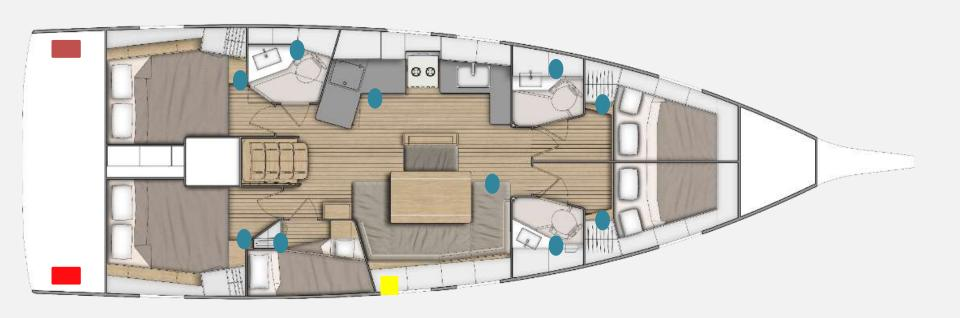
4C4T



- Boiler 3 900 W
- Boiler 5 500 W
- Thermostat
- Hot air outlet



Air heating

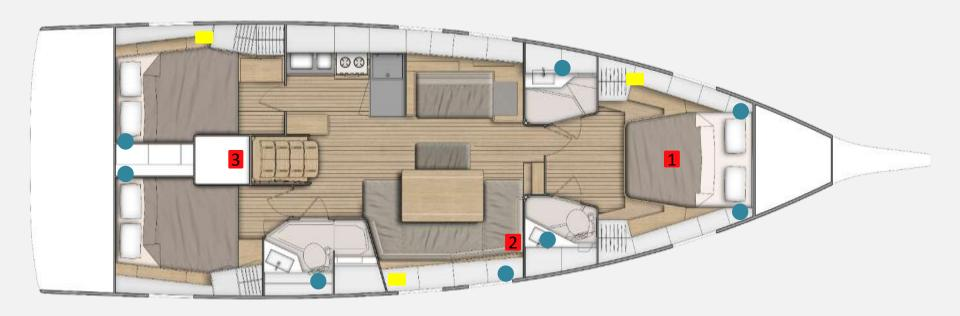


- Boiler 3 900 W
- Boiler 5 500 W
- Thermostat
- Hot air outlet



Air conditioning

3C2T

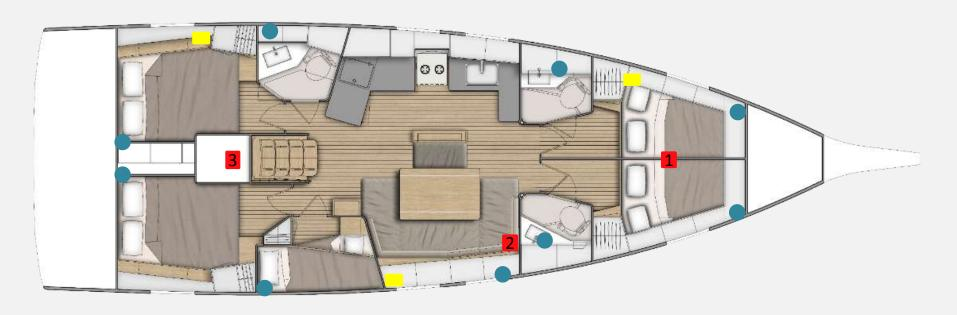


- 1 Air conditioning unit 8 000 BTU
- 2 Air conditioning unit 16 000 BTU
- 3 Air conditioning unit 12 000 BTU

- Thermostat
- Air conditioning outlet



Air conditioning



- 1 Air conditioning unit 8 000 BTU
- 2 Air conditioning unit 16 000 BTU
- 3 Air conditioning unit 12 000 BTU

- Thermostat
- Air conditioning outlet